

# Going Beyond the Limits with Advanced Benchmarking Analysis

Webinar: Wednesday, April 20 @ 11am EDT

 How do you measure the financial impact of inappropriate limit selection?



My profit margins are already thin and I have no wiggle room left in my budget. What's the impact to my business if I choose the wrong limit?"



# **Today's Presenters**



Daniel Hobbs
Director of
Product Management



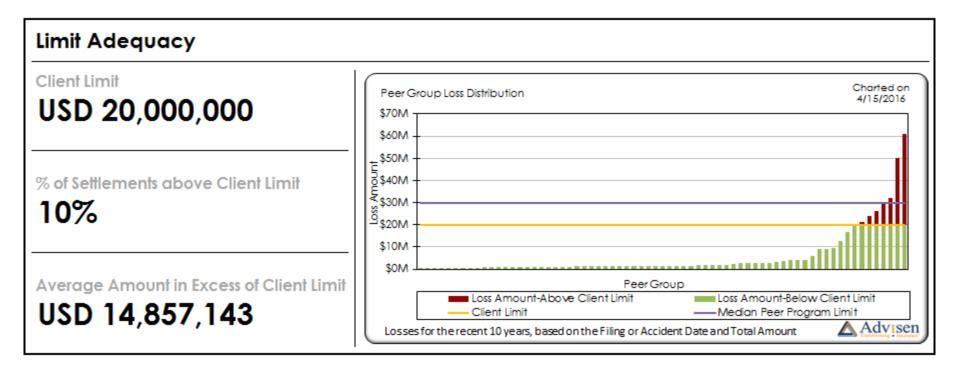
**Dan Alvisi**Client Relationship
Manager



Jeffrey M. Cohen
Executive Vice President,
Global Business Development

## **Limit Adequacy**

What happens when you marry insurance program benchmarking with relevant loss data?



# What Happens When You Combine Benchmarking Data and Loss Data?

3.3M insurance programs

\$200B in premium

665K insureds

Our free, 10-page *Insurance Program Benchmarking*methodology document shows how we track and match this transaction data.

325,000 events

\$7 trillion in loss value

Our free, 8-page **MSCAd Methodology** report

describes how we collect

and curate loss event data.

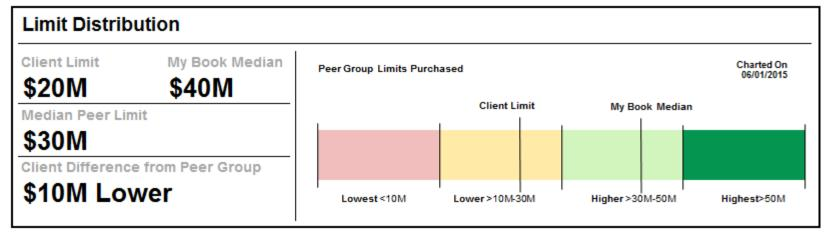
#### **DID YOU KNOW?**

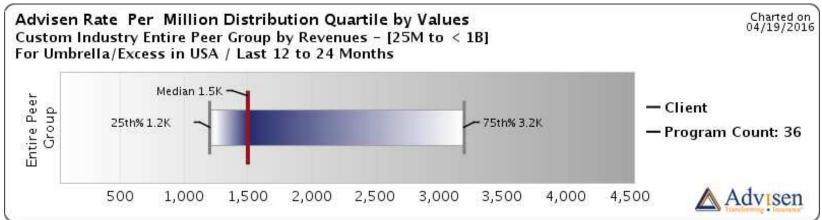
In June 2014, Advisen received **US Patent 8762178 B2** for a benchmarking "system and method for providing global information on risks and related hedging strategies."



#### **Insurance Program Benchmarking**

Determining Peer Limits & Rate per Million How much would that extra layer of coverage cost?

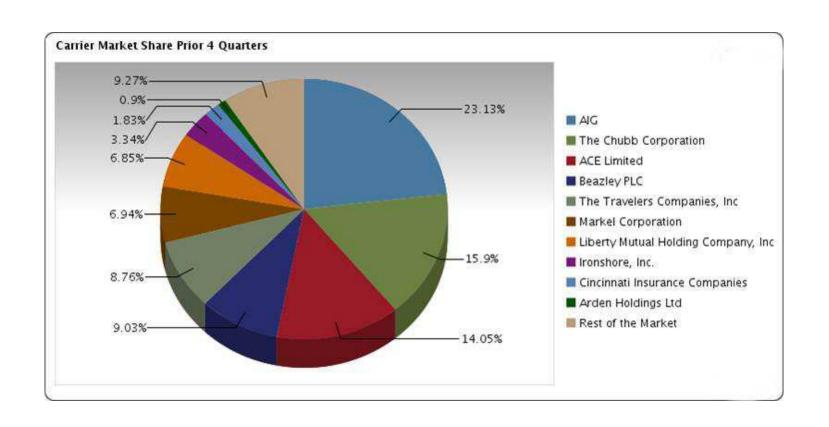




#### **Placement Analytics**



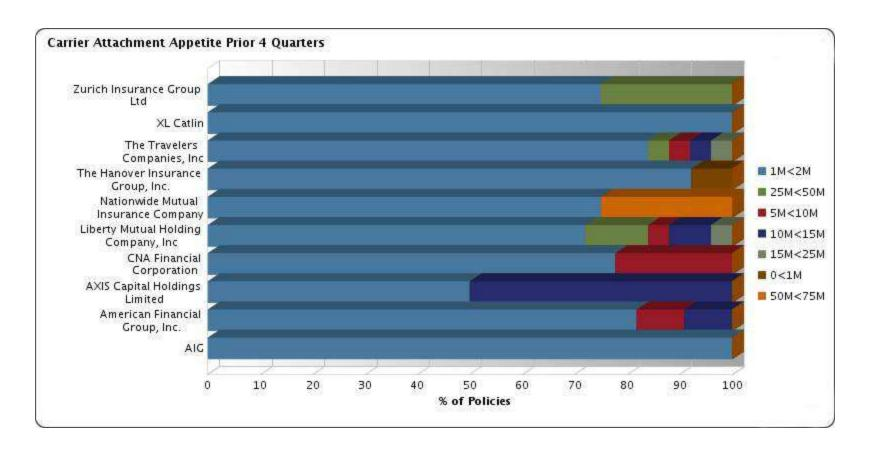
Which Markets are writing more of this cover than the other markets?



### **Placement Analytics**

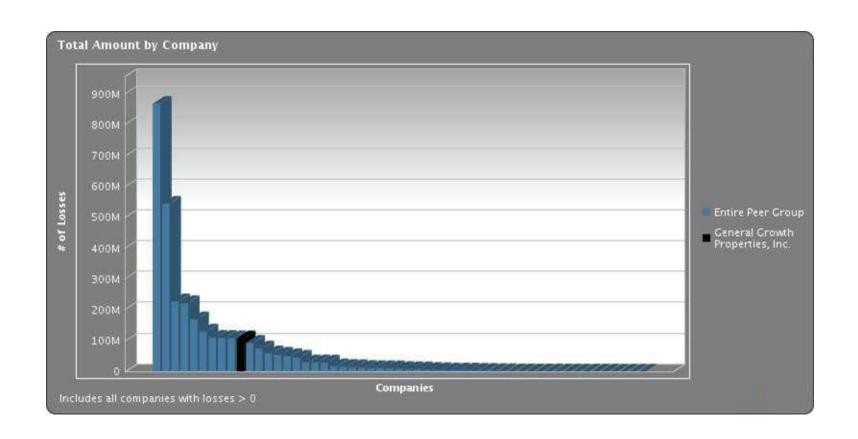


Which Markets are writing a given coverage and at what attachment points?



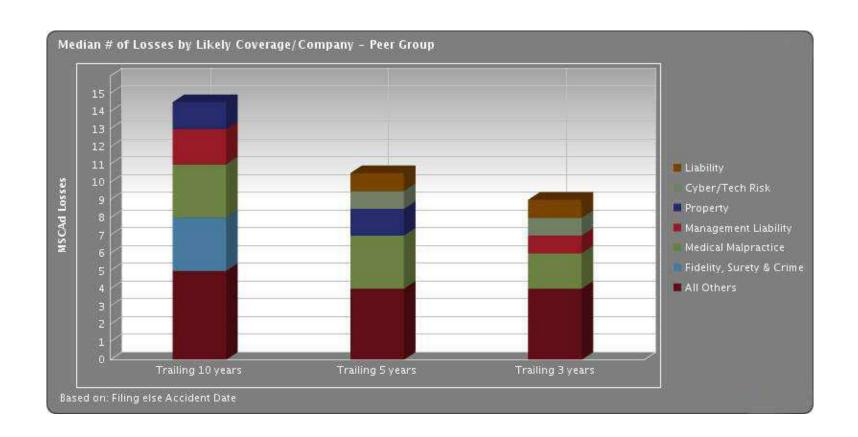
## **Loss Benchmarking**

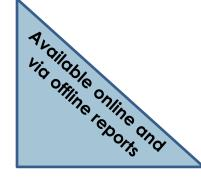
Compare a company's loss experience relative to its peer group to identify loss characteristics.



#### **Loss Benchmarking**

Compare a company's loss experience relative to its peer group to identify loss characteristics.







#### Risk Insight for Insurance Buyers



#### Client Insight Professional for Brokers

Includes Insurance Program Benchmarking and anecdotal Loss Data access



#### **Client Insight Expert for Brokers**

Also adds Limit Adequacy, Loss Benchmarking, Placement Analytics





#### Q&A

Our next Client Insight Expert webinar will be on the following date:

Thursday, May 19, 2016

11:00 AM - 11:30 AM EDT

<u>Register</u>

#### **CONTACT US**

info@advisen.com



Leading the way to **smarter** and more **efficient** risk and insurance **communities**.

Advisen delivers:
the right information into
the right hands at
the right time
to power performance.

#### About Advisen Ltd.

Advisen is leading the way to smarter and more efficient risk and insurance communities. Through its information, analytics, ACORD messaging gateway, news, research, and events, Advisen reaches more than 150,000 commercial insurance and risk professionals at 8,000 organizations worldwide. The company was founded in 2000 and is headquartered in New York City, with offices in the US and the UK.

+1 (212) 897-4800 | info@advisen.com | www.advisenItd.com

## **APPENDIX**





#### Advisen Benchmarking in a Nutshell

- 3.3M insurance programs
  - \$200B in premium
    - 665K insureds

Download our free, 10-page
Insurance Program
Benchmarking
methodology document
shows how we track and
match this transaction data.

#### **DID YOU KNOW?**

In June 2014, Advisen received **US Patent 8762178 B2** for a benchmarking "system and method for providing global information on risks and related hedging strategies."



#### Advisen Loss Data in a Nutshell

- 325,000 loss events across all industries and LOBs
  - \$7 trillion in loss value

<u>Download</u> our free, 8-page **MSCAd Methodology** report that describes how we collect and curate loss event data.

#### **Conventional Loss Data Views**

#### Compare to Peers

